

## MBRD6100CT

# Dual Common-Cathode High-Voltage Schottky Rectifier

### Description

The MBRD6100CT is a N-channel enhancement-mode MOSFET, providing the designer with the best combination of fast switching, ruggedized device design, low on-resistance and cost effectiveness. The TO-220F package is universally preferred for all commercial-industrial applications

#### **Features**

- · Low Forward Voltage Drop
- · Excellent High Temperature Stability
- · Super Barrier Design
- · Soft, Fast Switching Capability
- · RoHS compliant package

### **Mechanical Data**

• Case: TO-252 Case Material: Molded Plastic, UL •

### Flammability

- Classification Rating 94V-0
- Moisture Sensitivity: Level 1 per J-STD-020
- Terminals: Matte Tin Finish annealed over Copper lead

#### fra me

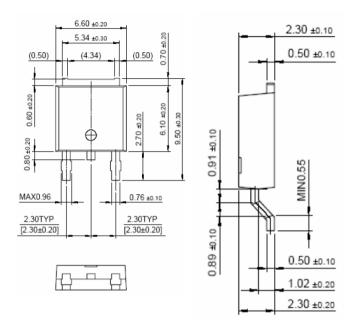
- Solderable per MIL-STD-202, Method 208
- Weight: 0.33 grams (approximate)

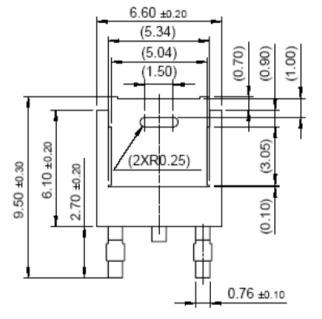
## **Packing & Order Information**

50/Tube; 1,000/Box

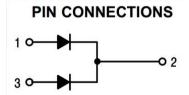








Graphic symbol





# MBRD6100CT

## Dual Common-Cathode

# High-Voltage Schottky Rectifier

## MAXIMUM RATINGS AND ELECTRICAL CHARACTERISTICS

Maximum Ratings (Tc=25°C unless otherwise noted)				
Parameter	Symbol	MBR3040CT	Unit	
Maximum repetitive peak reverse voltage	VRRM	100	V	
Working peak reverse voltage	VRWM	100	V	
Maximum DC blocking voltage	VDC	100	V	
Maximum average forward rectified current	IF(AV)	6	A	
Peak forward surge current	IFSM	80	A	
8.3ms single half sine-wave superimposed				
on rated load (JEDEC Method)				
Non-repetitive avalanche energy at 25 °C	EAC			
IAS = 1 A per diode	EAS	6	m'J	
Operating junction temperature range	TJ	-55 to +150	°C	
Storage temperature range	TSTG	-55 to +150	°C	

## Note:

- (1) Mounted on 30 mm x 30 mm Al P.C.B. with 50 mm x 25 mm x 100 mm fin heat sink
- (2) Free air, mounted on recommended copper pad area

Electrical characteristics (Tc=25°C unless otherwise no	ted)			
Parameter	Symbol	Value		T T : 4
		Typical	Max	Unit
Instantaneous forward voltage at IF=3A, Tj=25°C	VF	0.7	0.75	V
at IF=3A, Tj=125°C		0.65		
Maximum reverse current per leg Tj=25°C	IR	150		u'A
at working peak reverse voltage Tj=125°C	IK	20		m'A

Thermal characteristics (Tc=25°C unless otherwise not	ed)			
Parameter		Value	Unit	
Typical thermal resistance	Symbol	MBRD6100CT		
	RθJA	80	°C/W	
	Rthjc	6		

#### Notes:

(1) Pulse test: 300  $\mu$ s pulse width, 1 % duty cycle

(2) Pulse test: Pulse width ≤ 40 ms



## MBRD6100CT

Dual Common-Cathode High-Voltage Schottky Rectifier

Disclaimer

ALL PRODUCT, PRODUCT SPECIFICATIONS AND DATA ARE SUBJECT TO CHANGE WITHOUT NOTICE TO IMPROVE RELIABILITY, FUNCTION OR DESIGN OR OTHERWISE.

Bruckewell Technology Inc., its affiliates, agents, and employees, and all persons acting on its or their behalf (collectively, "Bruckewell"), disclaim any and all liability for any errors, inaccuracies or incompleteness contained in any datasheet or in any other disclosure relating to any product. Bruckewell makes no warranty, representation or guarantee regarding the suitability of the products for any particular purpose or the continuing production of any product. To the maximum extent permitted by applicable law, Bruckewell disclaims

- (i) Any and all liability arising out of the application or use of any product.
- (ii) Any and all liability, including without limitation special, consequential or incidental damages.
- (iii) Any and all implied warranties, including warranties of fitness for particular purpose, non-infringement and merchantability.

Statements regarding the suitability of products for certain types of applications are based on Bruckewell's knowledge of typical requirements that are often placed on Bruckewell products in generic applications.

Such statements are not binding statements about the suitability of products for a particular application. It is the customer's responsibility to validate that a particular product with the properties described in the product specification is suitable for use in a particular application. Parameters provided in datasheets and/or specifications may vary in different applications and performance may vary over time.

Product specifications do not expand or otherwise modify Bruckewell's terms and conditions of purchase, including but not limited to the warranty expressed therein.